Series 563-018





AVENTICS™ Series 563-018





AVENTICS

4/2-directional valve, Series 563 018

- Qn = 300 l/min
- Compressed air connection output G 1/8
- single solenoid
- Pipe connection



1 3

Туре	Poppet valve
Activation	Mechanical
Lock type	not lockable
Actuating element	Hand lever, with detent
Switching principle	4/2
Sealing principle	Soft sealing
Nominal flow Qn	300 l/min
Working pressure min./max.	0 10 bar
Ambient temperature min./max.	-25 80 °C
Medium temperature min./max.	-25 80 °C
Medium	Compressed air
Max. particle size	50 µm
Oil content of compressed air	0 5 mg/m³
Weight	0.24 kg

Technical data

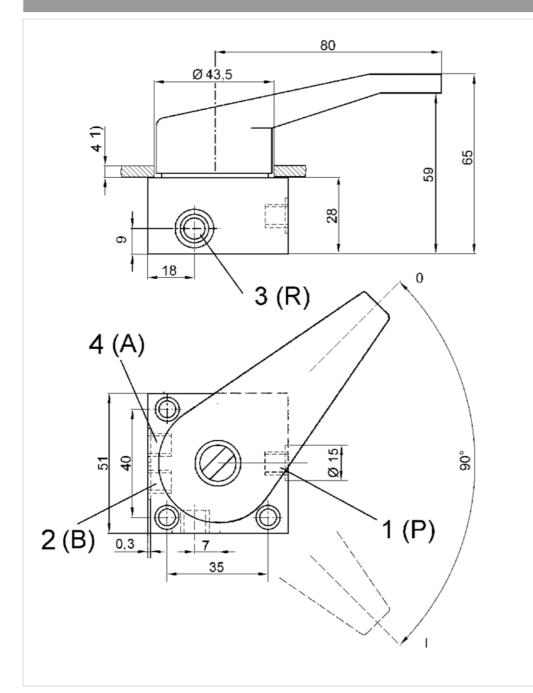
Part No.	Compressed air connection type	Compressed air connection Input	Compressed air connection Output
5630180100	Internal thread	G 1/8	G 1/8
	Part No.	Compressed air	connection Exhaust
	5630180100	0	G 1/8

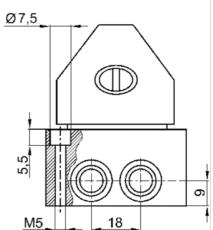
Nominal flow Qn at 6 bar and $\Delta p = 1$ bar

Material	
Housing	Die cast zinc
Seals	Acrylonitrile butadiene rubber
Actuating element	Polyarylamide



Dimensions





1) Max. Pos. 0: port 1 ► port 4, port 2 ► port 3 pos. I: port 1 ► port 2, port 4 ► port 3



AVENTICS

4/3-directional valve, Series 563 018

- Qn = 300 l/min
- Compressed air connection output G 1/8
- single solenoid
- Pipe connection



Туре	Poppet valve
Activation	Mechanical
Lock type	not lockable
Actuating element	Hand lever, with detent
Switching principle	4/3
Sealing principle	Soft sealing
Nominal flow Qn	300 l/min
Working pressure min./max.	0 10 bar
Ambient temperature min./max.	-25 80 °C
Medium temperature min./max.	-25 80 °C
Medium	Compressed air
Max. particle size	50 µm
Oil content of compressed air	0 5 mg/m ³
Weight	0.24 kg

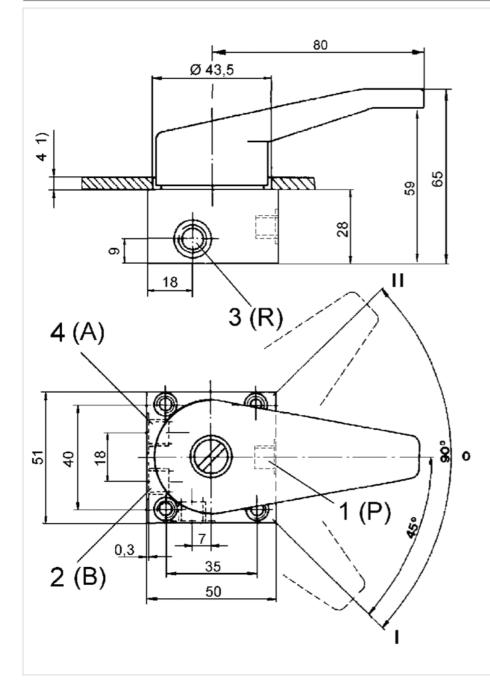
Technical data

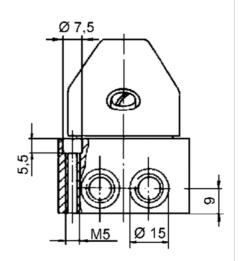
Part No.		Version	Compressed air c	connection type	Compressed air connection Input
5630181100	°∽∽∽ X ^{4 2}	exhausted center	Internal	thread	G 1/8
5630182100		closed center	Internal	thread	G 1/8
Part No		Compressed air connection Output		Compre	essed air connection Exhaust
56301811	00	G 1/8		G 1/8	
56301821	00	G 1/8		G 1/8	

Nominal flow Qn at 6 bar and $\Delta p = 1$ bar

Material	
Housing	Die cast zinc
Seals	Acrylonitrile butadiene rubber
Actuating element	Polyarylamide







1) Max.

item 0 (5630181100): port 2, 4 ► 3 item 0 (5630182100): closed center item I: port 1 ► port 2, port 4 ► port 3 item II: port 1 ► port 4, port 2 ► port 3





Poppet valve

Hand lever, with detent

Mechanical not lockable

AVENTICS

5/2-directional valve, Series 563 131

Туре

Activation

Lock type

Actuating element

- Qn = 1100 l/min
- Compressed air connection output G 1/4
- single solenoid
- Pipe connection



5

Switching principle	5/2
Sealing principle	Soft sealing
Nominal flow Qn	1100 l/min
Working pressure min./max.	0 10 bar
Ambient temperature min./max.	-25 80 °C
Medium temperature min./max.	-25 80 °C
Medium	Compressed air
Max. particle size	50 µm
Oil content of compressed air	0 5 mg/m ³
Weight	0.71 kg

Technical data

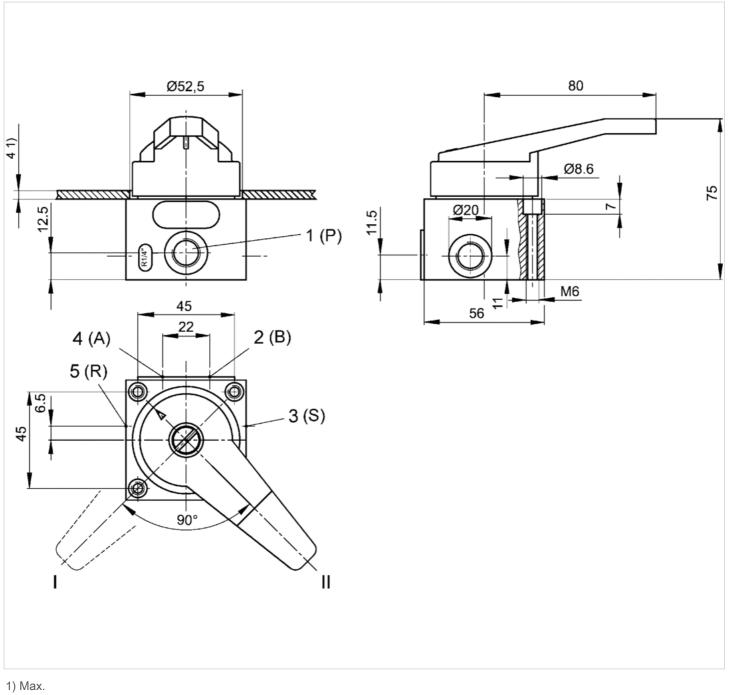
Part No.	Compressed air connection type	Compressed air connection Input	Compressed air connection Output
5631310100	Internal thread	G 1/4	G 1/4
	Part No.	Compressed air	connection Exhaust
	5631310100	0	G 1/4

Nominal flow Qn at 6 bar and $\Delta p = 1$ bar

Material	
Housing	Die cast zinc
Seals	Acrylonitrile butadiene rubber
Actuating element	Polyarylamide



Dimensions



Pos. I: port 1 ► port 4, port 2 ► port 3 pos. II: port 1 ► port 2, port 4 ► port 5



AVENTICS

5/3-directional valve, Series 563 131

- Qn = 1100 l/min
- Compressed air connection output G 1/4
- single solenoid
- Pipe connection



Туре	Poppet valve
Activation	Mechanical
Lock type	not lockable
Actuating element	Hand lever, with detent
Switching principle	5/3
Sealing principle	Soft sealing
Nominal flow Qn	1100 l/min
Working pressure min./max.	0 10 bar
Ambient temperature min./max.	-25 80 °C
Medium temperature min./max.	-25 80 °C
Medium	Compressed air
Max. particle size	50 µm
Oil content of compressed air	0 5 mg/m ³
Weight	0.71 kg

Technical data

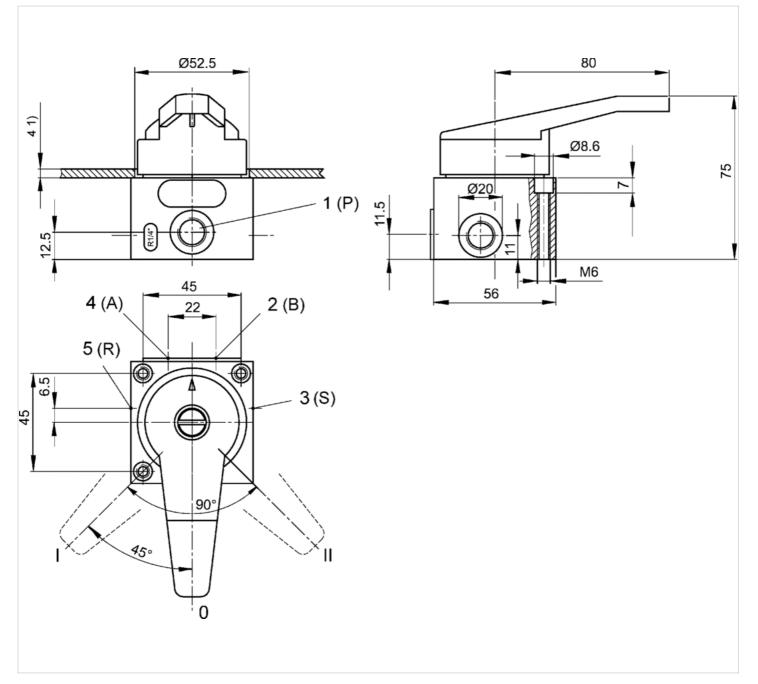
Part No.		Version	Compressed air co	onnection type	Compressed air connection Input
5631311100		exhausted center	Internal th	nread	G 1/4
5631312100		closed center	Internal th	nread	G 1/4
Part No.		Compressed air connection Output		on Output Compressed air connection Exhaust	
56313111	00	G 1/4		G 1/4	
56313121	5631312100 G 1/4 G 1/4		G 1/4		G 1/4

Nominal flow Qn at 6 bar and $\Delta p = 1$ bar

Material	
Housing	Die cast zinc
Seals	Acrylonitrile butadiene rubber
Actuating element	Polyarylamide



Dimensions



1) Max.

item 0 (5631311100): port 2 ► port 3, port 4 ► port 5 item 0 (5631312100): closed center item I: port 1 ► port 4, port 2 ► port 3 item II: port 4 ► port 5, port 1 ► port 2 Efficient pneumatic solutions, our program: cylinders and drives, valves and valve systems, air supply management



Visit us: Emerson.com/Aventics

Your local contact: Emerson.com/contactus

- C Emerson.com
 - Facebook.com/EmersonAutomationSolutions
- in LinkedIn.com/company/Emerson-Automation-Solutions
 - Twitter.com/EMR_Automation

An example configuration is depicted on the title page. The delivered product may thus vary from that in the illustration. Subject to change. This Document, as well as the data, specifications and other information set forth in it, are the exclusive property of AVENTICS GmbH. It may not be reproduced or given to third parties without its consent. Only use the AVENTICS products shown in industrial applications. Read the product documentation completely and carefully before using the product. Observe the applicable regulations and laws of the respective country. When integrating the product. No statements concerning a certain condition or suitability for a certain application can be derived from our information. The information given does not release the user from the obligation of own judgement and verification. It must be remembered that the products are subject to a natural process of wear and aging.

The Emerson logo is a trademark and service mark of Emerson Electric Co. Brand logotype are registered trademarks of one of the Emerson family of companies. All other marks are the property of their respective owners. © 2020 Emerson Electric Co. All rights reserved. 2020-12 2020-12



CONSIDER IT SOLVED